Memorial Installation Permit Application Form

Privacy Notice: Council deals with personal information in accordance with law, including the Information Privacy Act 2009.



This form is to be completed when a customer wishes to install a memorial at one of Rockhampton's monumental cemetery locations. Applications must be lodged no less than five business days prior to the proposed works commencing. No work must commence until approval has been obtained.

P: 07 4936 8374 E: <u>MemorialGardens@rrc.qld.gov.au</u>	W: www.rrc.qld.gov.au	PO Box 1860 Rockhampton QLD 4700	ABN: 59 923 523 766
--	-----------------------	----------------------------------	----------------------------

Grave/Site Details	
Name of person/s interred in grave/site:	
Date of last interment:	
Cemetery: 🗌 North Rockhampton 🗌 Mount Mo	organ 🛛 Gracemere 🔲 Bajool 🔲 South Rockhampton
Section: Row:	Grave/site number:
Please leave these fields blank if you are unsure of the details.	
Memorialisation Details	
Type of memorialisation to be installed: Grave co (please tick all that apply)	over 🗌 Headstone 🗌 Beam
If you wish to purchase a plaque from Council for the above memoria application.	alisation, please complete a Plaque/Memorial Request Form and attach to your
Please provide full details of the installation including m	naterials and specifications:
Inscription:	
Permit issued date:	Permit expiry: Permit number:
Land paid: Yes No <1970	
ONLY Permit paid. Tes Ind Pees paid. \$	A/C reference:

Holder of Burial Rights Proof of ID

Signature:

Date:

Sighted by:

Applicant Details						
Are you the holder of burial rights?	🗌 Yes (p	lease skip to the	Holder of Burial Rights Details sectio	n below)		
Ignts ?						
Full name:						
	First		Middle	Last		
Postal address:						
Preferred contact number:			Email:			
Relationship to person/s interre	ed:					
Holder of Burial Rights	s Details	S (original holder	r of burial rights, if known)			
Is the holder of burial rights dec	ceased?	□ Yes	□ No			
If yes, when and where was the	e holder of	burial rights i	nterred?			
Full name:						
	First		Middle	Last		
Please leave the 'Postal address', 'Pre	ferred contac	t number' and 'Ei	mail' fields blank if the holder of buria	rights is deceased.		
Postal address:			Γ			
Preferred contact number:			Email:			
Proof of ID						
ID type:		ID number:		Expiry date:		
Declaration (To be completed received.)	by the holde	r of burial rights,	or the applicant if permission from the	holder of burial rights or next of kin has been		
 I agree to the requirements I declare that I am the: Holder of burial rights for the Next of kin of the holder of b If next of kin of the holder of The holder of burial rights to All living relatives of the holder 	e site recor ourial rights burial righ o install this	ded on this for s for the site re n ts – I declare s memorial; or	orm; or ecorded on this form. e that I have obtained and prov	_		
Name:		Signat	ure:	Date:		
Monumental Stonemas	son/Cor	ntractor D	etails			
Organisation name:						
Contact name:						
Postal address:						
Preferred contact number:			Email:			

Public Liability Insurance (Please note a copy of the stonemason/col	ntractor's public liability insurance and indemnity statement must be provided.)
Name of insurer:	Policy number:
Policy limit:	Expiry date:
Declaration	
I agree and understand that due to the age of the Cemeteries, alignment of gravesites. It is therefore my duty to work within t ensure to square up the site being worked on to match it with t surrounding graves to be interfered with. Before pouring the co the formwork.	hese anomalies. I will work within the defined area and will
Name: Signature:	Date:
Supporting Documentation	
Please remember to provide the following supporting documer If you are the holder of burial rights:	itation when submitting this form:
\Box Proof of ID of the holder of burial rights/person acting on be	half of the holder of burial rights.
□ Designs for the proposed memorial.	
□ Completed Plaque/Memorial Request Form (if requesting a pla	ique from Council).
If you are not the holder of burial rights:	
\Box Proof of ID of the applicant or next of kin.	
Evidence of permission received from the holder of burial ri from all living relatives of the holder of burial rights to instal	ghts to install this memorial, or evidence of permission received I this memorial.
\Box Designs for the proposed memorial.	
Monumental Stonemason/Contractor to provide:	
□ Current certificate of public liability insurance and indemnity	/ statement for monumental stonemason/contractor.
Fees and Charges	
Issue the invoice to: \Box Applicant \Box Holder of burial right	s Other (please complete details below)
Name:	
Address:	
Email:	
For a full list of fees and charges please refer to Council's Fee	s and Charges Schedule.
Payment Information	
Morgan; 1 Ranger Street, Gracemere or at the Memorial Gard By phone Contact Customer Service on 4932 9000 to make	-
Gardens, PO Box 1860, Rockhampton, Queensland, 4700.	

Cemetery Memorial Guide

Frequently Asked Questions

Who can order a plaque or memorial?

Anyone can order a plaque or memorial providing they have completed the Plaque/Memorial Request Form and have the written and signed permission from the holder of burial rights. An application using the Memorial Installation Permit Application Form (including payment of the fee) may also be required for graves/sites in the Monumental Cemeteries.

What extra features can I add to my plaque/memorial?

There are a variety of extra features available to personalise your plaque/memorial.

- **Photos** Many people choose to add a photograph of their loved one to the plaque/memorial. In order to do this, we require an original photo or a very clear copy which we scan and return to you. Alternatively, we will also accept a photo via email or USB stick providing the photo has been scanned as a .JPEG file. Backgrounds, etc can be altered or changed if required.
- **Emblems** There are over 100 different emblems to choose from covering a wide range of subjects. Each emblem is a gold outline of the subject, which can be filled in with colour. For example, a gold rose emblem can be filled with red to make it a red rose with a gold outline. Emblems can also be sized to suit the size of the plaque and the space available.
- **Borders** All plaques are made with a standard gold border, however this can be changed for one of over 20 other designs.

What happens after I have completed my Plaque/Memorial Request Form?

Once we have received your request, we will organise a proof of your plaque to be made. This will be forwarded to you for checking. Once any changes to the proof have been made and you are happy with the final proof, you will need to sign and date the proof and forward it to us for processing.

When do I pay for my plaque or memorial?

A quote for all memorialisation fees will be forwarded to you along with the plaque proof once it arrives. This will be converted to an invoice upon receipt of your signed proof.

In all circumstances, full payment must be made before any work will commence on your order.

How should I pay for my plaque/memorial?

Payment can be made at any Customer Service Centre, by mail or by telephone.

How long will it take for my plaque/memorial to be made?

Once we have received your signed, dated and approved proof and full payment has been made, your plaque will take approximately 4 – 6 weeks to arrive.

What happens once my plaque/memorial has arrived?

We will contact you once your plaque/memorial has arrived. We will then endeavour to place it as soon as is practical. This is usually done within a few days of us receiving your plaque/memorial, but we ask that you allow a week. We will also contact you once your plaque/memorial has been placed.



Can I install my own plaque/memorial?

All plaques and memorials should be placed by a qualified monumental mason with appropriate insurance or by Council.

A member of the public may place a beam or grave cover on a grave. If you wish to do this, please contact Council and we can outline the requirements.

When can I install a memorial on a grave?

- **Monumental cemeteries** Grave covers/surrounds or beams may be installed on the grave 12 months after the burial to allow Council to manage ground subsidence.
- Lawn cemeteries Markers and plaques may be installed on the beam at any time after the burial.

Can I place artificial flowers, vases, trinkets etc on a memorial?

- Memorial gardens Fresh or dried flowers can be placed on memorials including the gardens.
- Lawn and monumental cemeteries Fresh, dried or limited artificial flowers are welcome tributes. These are to be placed on the beam only (in Lawns cemeteries) and must not encroach on another memorial.

Are there any items that I can't place on a memorial?

For safety reasons, the following are **not permitted in any cemetery:**

- Glass, china, ceramic or other breakable ornaments or receptacles
- Wind chimes, windmill ornaments, solar or battery powered lights or ornaments
- Stuffed toys
- Balloons
- Any items that will rust
- Any broken and\or disintegrated items
- Any items with hooks, spikes or sharp edges
- Any items spiked into the ground
- Pot plants
- Any item placed or hung on trees, shrubs or plants
- Any item placed or planted on the lawn areas and pathways

Any memorialisation found not conforming to these guidelines will be removed.

If you are unsure about the above non-conforming items, please contact Council.



Fees and Charges	s 2024/2025
------------------	-------------

Fees and Charges 2024/2025	Cost	Memorial Gardens	North Rockhampton	South Rockhampton	Mount Morgar	Gracemere	Bajool	
Plaques								
Standard single bronze plaque								
150mm x 130mm – includes seven lines of text	\$237.00	✓	~	~	✓	~	~	
Each extra line	\$37.00	~	~	~	~	~	✓	
Standard large bronze plaque**								
380mm x 220mm – includes six lines of text	\$375.00	~	~	~	~	~	~	
Each extra line	\$39.00	~	~	~	~	~	~	
**Used for the lawn sections of Gracemere and Mount Morgan. Can be used on double ashes plots at Memorial Gardens and ordered for use at any of the monumental cemetery sites. All other plaques (including double niche plaques for Gracemere, Mount Morgan and any monumental cemetery plaques) will be quoted for when processing the request. In most cases the standard prices shown above will apply.								
Photos								
Standard ceramic oval photos – 50mm x 70mm	\$221.00	\checkmark	~	~	~	~	\checkmark	
Standard plana ceramic oval photos – 55mm x 75mm	\$312.00	~						
Other sizes are available and will be quoted for when processing the request.								
Other Plaque Features								
Emblems	1							
Example: Crosses, flowers, sporting themes, animals, etc, gold outline or painted	\$75.00	~	~	~	~	~	~	
Perpetual bronze flowers	\$143.00	\checkmark	\checkmark	\checkmark	\checkmark	~	\checkmark	
Borders (a range of decorative borders can be chosen ins	stead of the standard s	olid gold	border)			-		
Small plaques	\$39.00	\checkmark	~	✓	\checkmark	~	\checkmark	
Large plaques	\$60.00	\checkmark	\checkmark	✓	\checkmark	✓	\checkmark	
Vases (a vase can be attached to a plaque for ashes wall)								
Small bronze vase	\$102.00	\checkmark			\checkmark	~		
Chrome vase niche wall	\$19.00	~			\checkmark	~		
Bronze flower vase single stem	\$67.00	~			\checkmark	~		
Standard plastic flower vase (installed by Council) (Extra)	\$23.00	~				~		
Large plastic flower vases (installed by Council) (Extra)	\$36.00	✓				~		

Photos								
Standard ceramic oval photos – 50mm x 70mm	\$221.00	✓	~	~	~	~	~	
Standard plana ceramic oval photos – 55mm x 75mm	\$312.00	✓						
Other sizes are available and will be quoted for when processing the request.								
Other Plaque Features								
Emblems								
Example: Crosses, flowers, sporting themes, animals, etc, gold outline or painted	\$75.00	~	~	~	~	~	~	
Perpetual bronze flowers	\$143.00	~	~	~	~	~	~	
Borders (a range of decorative borders can be chosen instead of the standard solid gold border)								
Small plaques	\$39.00	✓	~	✓	~	~	~	
Large plaques	\$60.00	✓	~	~	~	~	~	
Vases (a vase can be attached to a plaque for ashes wall)								
Small bronze vase	\$102.00	✓			~	✓		
Chrome vase niche wall	\$19.00	~			~	~		
Bronze flower vase single stem	\$67.00	~			✓	✓		
Standard plastic flower vase (installed by Council) (Extra)	\$23.00	~				~		
Large plastic flower vases (installed by Council) (Extra)	\$36.00	~				~		
Plaque Background Colours								
A choice from 12 colours	No extra charge	~	~	~	~	~	~	



Fees and Charges 2024/2025	Cost	Memorial Gardens	North Rockhampton	South Rockhampton	Mount Morgan	Gracemere	Bajool
Markers							
Single concrete markers (to suit standard single plaque size)	\$47.00		~	~	✓	~	~
Double concrete markers (to suit standard large plaque size or two singles)	\$80.00		~	~	✓	~	~
Single granite markers (to suit standard single plaque size)	\$339.00	~	~	~	✓	~	~
Double granite markers (to suit standard large plaque size or two singles)	\$551.00	~	~	~	✓	~	~
Family granite markers (to suit family ashes plot)	\$1,115.00	~				~	
All Other Memorial Costs							
Standard single concrete beam	Contact your local Monumental Mason		~	~	✓	~	~
Standard single concrete full grave cover	Contact your local Monumental Mason		~		✓	~	~
Permit fee for erecting a monument, enclose grave etc in Monumental Cemeteries	\$150.00		~	~	√	~	~
Attach a plaque from another supplier	\$76.00		~	✓	\checkmark	~	~
Single memorial garden plot	\$320.00	~				✓	
Double memorial garden plot	\$573.00	~				~	
Family memorial garden plot	\$650.00	~				~	
Memorial block – Olive and Citron Groves	\$944.00	~					
Memorial block – Babies	\$441.00	~					
Memorial walls	\$375.00		~		✓		
Sponsor chair	\$3,209.00	~					
Ashes							
Ashes interment	\$327.00	~	~	~	\checkmark	~	~
Scattering of ashes	Nil	>	~	~	\checkmark	~	\checkmark
Mount Morgan Granite Columbarium only							
Columbarium wall (granite) – purchase of single niche (price includes ashes interment and bronze plaque)	\$927.00				\checkmark		
Columbarium wall (granite) – purchase of double niche (price includes ashes interment and bronze plaque)	\$1,275.00				\checkmark		



Plaque Features

Figure 1 Optional Border Designs




Figure 3 Standard Small Plaque, Standard Border, Burgundy Background, Ceramic Photo, Rose Emblem Painted White

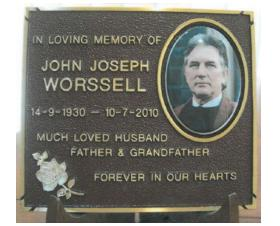


Figure 5 Gold Emblem Samples (can be painted)





Figure 4 Standard Large Plaque, Standard Border, Two Rose Emblems Painted Red, Two Cross Emblems, One Extra Line

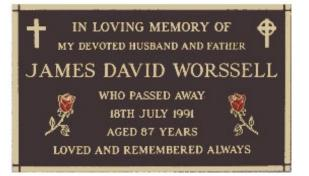


Figure 3 Bronze Perpetual Flower Samples





